
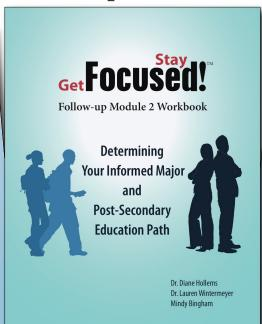

# Get Focused... Stay Focused!® Follow-up Modules







## Follow-up Module 1

## 10th grade

Developing Attitudes and Aptitudes to Promote

College and Career Readiness

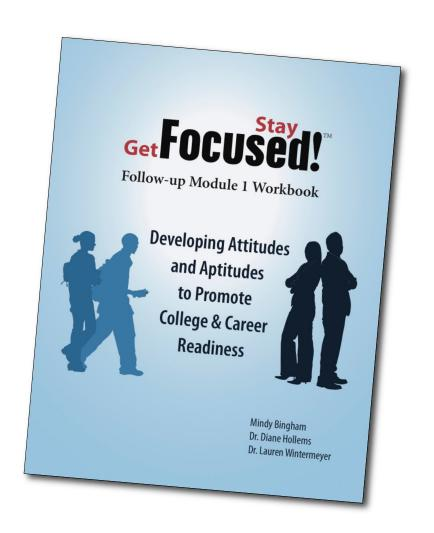


TABLE OF CONTENTS: PAGE 3

#### Implementation of Modules

- Advisory/Extended Learning (all teachers)
- Advisory/Extended Learning (master teachers)
- Core Subjects (English and History)
- Junior Seminar
- Focused Friday

#### Materials:

- GFSF! Instructional Manual
- Module 1

### Module Design Overview

## Each module has 16 lessons

This equals 1 unit optional dual credit.
Turn to 6/20.

The Get Foursed...Stay Foursed! In Initiative begins with the development of a 10-year Plan in a Gareer Choices course that addresses the Standards for a Freshman Transition Course. That initial experience is followed by the systematic updating and expanding of the 10-year Plan in an academic setting to support mastery of the Common Core State Standards for English Language Arts and promote college and career readness.

	Module 1	Module 2	Module 3	
Lessons	Developing Attitudes & Aptitudes that Promote College & Career Readiness	Determining Your Informed Major & Post-Secondary Education Path	Preparing to Act on Your 10-Year Education & Career Plan	
1	Reviewing Your 10-Year Plan & Analyzing How You've Changed	Reviewing Your 10-Year Plan & Analyzing How You've Changed	Updating Your 10-Year Plan & Your Education Plan	
2	Updating the 10-Year Plan to Bring into Perspective Who You are Today	Revisiting Keystone Topics: My Skills Inventory & Counseling with Your 10-year Plan	Building a Skills-based Education Plan: A Road Map for Self-directed Learners	
3	Which Careers Will Have the Highest Demand in the Next Decade?	Learn about STEM-related Careers on the Department of Labor Web Sites	Back-up Plans: Critical to Navigating Your Education & Career	
4	Creating a Career Interest Survey for a High-Demand Career of Interest	Create a Career Interest Survey for a STEM Career & Reaffirm or Change Your Chosen Career Path	Time to Take Action: Developing Your Action Plan Checklists	
5	Write an Education Plan for a High-Demand Career	Your Education Plan & Transferable Skills	Developing Your College Planning Timeline & Action Plan	
6	Developing a Course Schedule for a High-Demand Career	Choosing a Major to Match Your Chosen Career	Seeking Letters of Recommendation	
7	Write the Autobiographical Statement for Your 25 <sup>th</sup> High School Reunion	Choosing a College to Match Your Chosen Career	Finalizing Your Application Essay	
8	Lesson 7 continued Presentation of autobiographical statements in class	Examining Colleges that Offer Your Chosen Major & are Close to Home	Research Scholarships Online	
9	Lesson 8 continued Presentation of autobiographical statements in class	Examining Colleges that Offer Your Chosen Major & are Within Your Budget	Apply for Financial Aid & Scholarships	
10	Which Post-Secondary Option is Right for You? Starting Your Education Plan	Comparing Colleges to Find the Right Match	Complete College Applications	
11	How to Conduct Online Research for Post-Secondary Options	Getting Ready for the Application Process & the College Acceptance Probability Worksheet	Writing Your Résumé, Cover Letters, & Thank-You Letters	
12	Lesson 11 continued Writing the College or Scholarship Essay: Your Outline		College or Career? It's Not an Either/Or Choice	
13	How to Afford College Regardless of Individual Circumstance Writing the College or Scholarship Essay: Write a S		Write a Student Education Plan (SEP)	
14	Do You Have the Preparation to Get into the College or Job of Your Choice?	Creating a Timeline for Applying to College, Financial Aid, and Scholarships	Apply for Jobs and Prepare for Interview	
15	Online Research of Post-Secondary Schools' Admission Requirements	Updating Your Resume for Applying to College, Scholarships, & Summer Jobs	Build a College Schedule	
16	Update Your Online 10-year Plan to Guide You in Making the Best Life Choices	Updating My 10 -year Plan and Portfolio	Your Portfolio for Success: Updating Your 10-year Plan, Now and in the Futur	

Learn more about the Get Focused...Stay Focused!™ Initiative and follow-up modules at www.getfocusedstayfocused.org

## Module Design Overview

- Designed to be integrated into an academic course
- Lessons meet the Common Core State Standards for English Language Arts



### Module Design Overview

 Each of the three modules starts and finishes with structured activities for updating students' 10-year Plans



#### IN THE LAB...

- + BEGIN EACH CLASS BY:
  - + GIVING AN
    INTRODUCTION AND
    STATE THE OBJECTIVE
    OF THE DAY
  - + GUIDE THE STUDENTS
    THROUGH THE
    INSTRUCTIONS
  - + POST THE WEBSITES

THAT THE STUDENTS
WILL USE IN A COMMON
PLACE EACH DAY

+ GOAL: HAVE A CHECK-IN
WITH EACH STUDENT
EACH DAY

## Tips and Tricks


- Workbook can be used as a rough draft and for taking notes
  - online should be their final draft
- Keep track of FAQs for next session and/or year
- use class roster to record what students' ideal careers



#### Module 1

#### LESSONS 1-2

#### Students begin the module by reviewing their online 10-year Plans from their freshman course



START

<u>ly10yearPLAN</u>.com®

Online 10-year Plan Portfolio

## Lessons 3-6

Researching High Demand Careers



#### LESSONS 3-6

Lessons in this module provide an overview of the process for:

- Identifying careers that will be in the highest demand in the next decade
- Creating a Career Interest Survey for a high-demand career of interest
- Writing an Education Plan for a high-demand career path
- Developing a course schedule for a high-demand career path

## Tips: 3-6

- Lesson 3:
  - · Prior knowledge questions: What are high demand careers?
  - Career Family Tree
  - Anticipatory Set: Create a list of obsolete careers/Images of past career to jog their memory or new careers
    - · Milk Man, Switchboard Operator
  - Group activity: 4 groups based on education level. Present which careers are in the highest demand Top 10 for each
- Lesson 4: work together to do the *Career Interest Survey*
- Lesson 5: write an education plan together using local colleges' websites/general education packet

#### LESSONS 7-9

## Projecting into the Future

Write an autobiographical statement for your 25th high school reunion

VESOME!

## Tips: 7-9

- Anticipatory Set: Romy and Michelle's High School Reunion or Friends
- TED Talk: "Why Your Deeds Don't Define You"
- Aging a photo of yourself
- Continuation School: 10-year Reunion Guest Speaker who broke out of the cycle

#### **LESSONS 10-15**

## Initial Survey of Key Post-secondary Topics

- Review of post-secondary education and training options
- College affordability
- Are you college and career ready?

#### **LESSONS 10-11**

## Review of Post-secondary Education and Training Options

2- or 4-year college degree?
Career or technical certification?
Internship, apprenticeship, or work experience?
Military or volunteer service?

- Which post-secondary options are a good fit for you?
- Researching post-secondary options

## Tips: 10-11

- Pair students with similar career goals.
- Invite current college students (alumni) who are pursuing various post-secondary options to serve on a panel for current students.
- Invite representatives from various post-secondary options to serve on a panel or as guest speakers.
- California Master Plan least expensive education

#### LESSONS 12-13

## College Affordability

 How to afford college -regardless of individual circumstance

## Tips: 12-13

- Classify list into three categories:
  - Merit
  - Work-related
  - Effort
- Teacher Interview: Which of the 30 ways did they use? Add any additional tips to the list.
- Calculator
- Local Scholarships/How much do colleges cost
- Refer back to average cost in the Freshmen Course p. 91

#### LESSONS 14-15

## Are you college and career ready?

- Are you prepared to get into the college or job of your choice?
- Researching admissions requirements of the post-secondary schools you're considering


#### Lesson 14

- Guest Speaker: give questions to the guest speaker
- Pair-Share: 5 items that they need to do

#### LESSON 16

#### Students end the module by updating their online 10-year Plans using what they've learned





STOP

<u>ly10yearPLAN.com</u>® Online 10-year Plan Portfolio

$\overline{}$

Lesson	Time Required	Materials Needed	Identify any vocabulary or concepts that will need to be front-loaded	Enrichment Activities (five minutes or less)	Computer Lab? Y/N
Lesson 1					
Lesson 2					

### Keystone Lessons

Get FOCUSE Overview of the Modules

		TOTAL OF C	C IVIO GIGO
Lesson #	Follow-up Module 1: Developing Attitudes & Aptitudes that Promote College & Career Readiness	Follow-up Module 2: Determining Your Informed Major & Post-Secondary Education Path	Follow-up Module 3: Preparing to Act on Your 10-Year Education & Career Plan
1	Reviewing Your 10-year Plan & Analyzing How You've Changed	Reviewing Your 10-year Plan & Analyzing How You've Changed	Updating Your 10-year Plan & Your Education Plan
2	Updating the 10-year Plan to Bring into Perspective Who You are Today	Revisiting Keystone Topics: My Skills Inventory & Counseling with Your 10-year Plan	Building a Skills-based Education Plan: 🏠 A Road Map for Self-directed Learners
3	Which Careers Will Have the Highest Demand in the Next Decade?	Learn about STEM-related Careers on the Department of Labor Web Sites	Back-up Plans: Critical to Navigating Your Education & Career
4	Creating a Career Interest Survey for a High-Demand Career of Interest	Creating a Career Interest Survey for a STEM Career & Reaffirm or Change Your Chosen Career Path	Time to Take Action: Developing Your Action Plan Checklists
5	Writing an Education Plan for a High-Demand Career	Your Education Plan & Transferable Skills	Developing Your College Planning Timeline & Action Plan
6	Developing an Education Plan & Course 🕏 Schedule for a High-Demand Career	Choosing a Major to Match Your Chosen Career	Seeking Letters of Recommendation
7	Writing the Autobiographical Statement for Your 25 <sup>th</sup> High School Reunion	Choosing a College to Match Your Chosen Career	Finalizing Your Application Essay
8	Lesson 7 continued Presentation of autobiographical statements in class	Examining Colleges that Offer 🙀 Your Chosen Major & are Close to Home	Research Scholarships Online
9	Lesson 8 continued Presentation of autobiographical statements in class	Examining Colleges that Offer 🙀 Your Chosen Major & are Within Your Budget	Apply for Financial Aid & Scholarships
10	Which Post-Secondary Option is Right for You? 🏠 Starting Your Education Plan	Comparing Colleges to Find the Right Match	Complete College Applications
11	How to Conduct Online Research for Post-secondary Options	Getting Ready for the Application Process & the College Acceptance Probability Worksheet	Writing Your Resume, Cover Letters, & Thank-you Letters
12	Lesson 11 continued	Writing the College or Scholarship Essay: Your Outline	College or Career? It's Not an Either/Or Choice
13	How to Afford College Regardless of Afford College Regardless of Individual Groumstance	Writing the College or Scholarship Essay: Your First Draft	Write a Student Education Plan (SEP)
14	Do You Have the Preparation to Get into the College or Job of Your Choice?	Creating a Timeline for Applying to College, 😭 Financial Aid, and Scholarships	Apply for Jobs and Prepare for Interviews
15	Online Research of Post-secondary Schools' Admission Requirements	Updating Your Resume for Applying to College, 🏠 Scholarships, & Summer Jobs	Build a College Schedule
16	Update Your Online 10-year Plan to Guide You 😭 in Making the Best Life Choices	Updating My 10-year Plan and Portfolio	Your Portfolio for Success: Updating Your 🕏 10-year Plan, Now and in the Future

The  $\frac{1}{2}$  denotes keystone lessons. In the event that it is not possible to cover all 16 lessons in the time available, the keystone activities should be given priority as you are planning.

Get Focused. . . Stay Focused! ™ Initiative www.getfocusedstayfocused.org

#### **Implementation Timeline Options**

for Delivering the Content in Each 16-Lesson Module

#### Keystone Activities

Module 1: 3, 5-6, 10-16 Module 2: 3, 5-6, 8-10, 14-16 Module 3: 2-3, 5-6, 9, 11-12, 14, 16

#### **One Contiguous Module**

(3-week model covering all 16 lessons)

#### **One Session Per Week**

(1-semester model covering all 16 lessons)

When using the 1-semester or full academic year models, instructors should make note of which lessons in each module work together.
Refer to page 9/11 of your Get Focused...Stay Focused!™
Program and Instructional Manual for additional information.

#### **One Session Per Month**

(Full academic year model covering all 16 lessons)



#### Write down...

- Lesson Objective
- Time Needed
- Computer Lab: Y/N
- Vocabulary
- Enrichment Ideas (5 minutes or less)